An official website of the United States government Here's how you know



This site is being upgraded. It's an early, in-progress version of an improved ESF Transparency Portal.

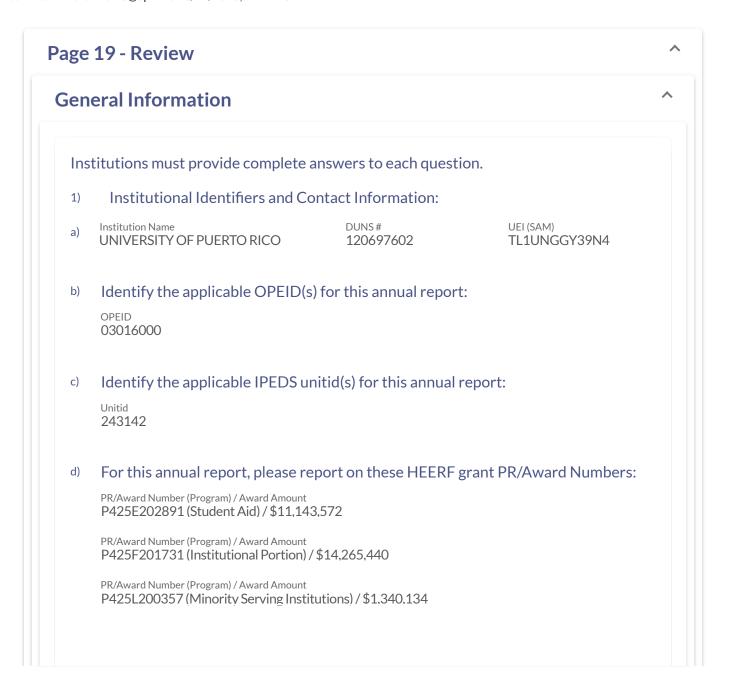


ESF / ESF Reporting / HEER - 120697602 - Year Three - Page 19 - Review

HEER

Recipient Reporting Data Collection - Year Three

Submitted: rafael.ruiz3@upr.edu - 3/21/2023, 12:29:28 PM



Did you expend all of your HEERF I, II, & III funds available prior to the end of the reporting period, making this your final annual report?



If your institution did not expend all available HEERF grant funds by the end of the reporting period, and will not have any HEERF expenditures to report after the current reporting period, please respond "YES" indicating that this will be your final annual report.

Websites

^

- 3) Reporting on institution websites:
 - a) HEERF quarterly reporting webpage URL:

Quarterly Reporting URL www.uprc.edu/cares

b) Student and Institutional Portion Reporting: Provide all active website URLs posted by your campus, or by the institution on behalf of your campus(es), as required by the public posting requirement from the May 13, 2021 notice in the Federal Register² for the student and institutional portion including any active URLs that provide archived information.³

Student and Institutional Portion URL www.uprc.edu/cares-act/

²See https://www.federalregister.gov/d/2021-10196

³Include active landing/portal page(s) for quarterly reporting webpage(s). In addition, report any active quarterly reporting webpage(s) not referenced or linked from landing or portal pages including those that were published prior to quarterly reporting guidance (https://www2.ed.gov/about/offices/list/ope/heerfquarterlyreport2022.pdf)

How Aid Helped

^

- 4) How has HEERF helped your institution and your students?
 - a) HEERF enabled my institution to continue offering planned programs (i.e., programs of study listed in our course catalog) that were at risk of discontinuation due to pandemic-related factors

Strongly disagree Disagree Neutral Agree Strongly agree N/A Unable to Determine

b) HEERF enabled my institution to keep student net prices similar to prepandemic levels

Strongly disagree	Disagree	Neutral	Agree	Strongly agree	N/A	Unable to Determine	

Net price refers to costs covered by students and their families and is calculated by adding tuition, fees, books, supplies, and living costs and subtracting grant and/or scholarship aid (e.g., Pell grants, school-based grants, merit scholarships)

c) HEERF enabled my institution to keep students enrolled by providing them with electronic devices and Internet access

Strongly disagree	Disagree	Neutral	Agree	Strongly agree	N/A	Unable to Determine
-------------------	----------	---------	-------	----------------	-----	---------------------

d) HEERF enabled my institution to keep students enrolled who were at risk of dropping out due to pandemic-related factors by providing direct financial support to students

Strongly disagree	Disagree	Neutral	Agree	Strongly agree	N/A	Unable to Determine	

e) HEERF enabled my institution to keep faculty, staff, employees, and contractors at full salary levels who were at risk of unemployment due to pandemic-related factors

Strongly disagree	Disagree	Neutral	Agree	Strongly agree	N/A	Unable to Determine

f) HEERF enabled my institution to purchase COVID tests, health screening, and the healthcare needed to help students and faculty

	Strongly disagree	Disagree	Neutral	Agree	Strongly agree	N/A	Unable to Determine	
--	-------------------	----------	---------	-------	----------------	-----	---------------------	--

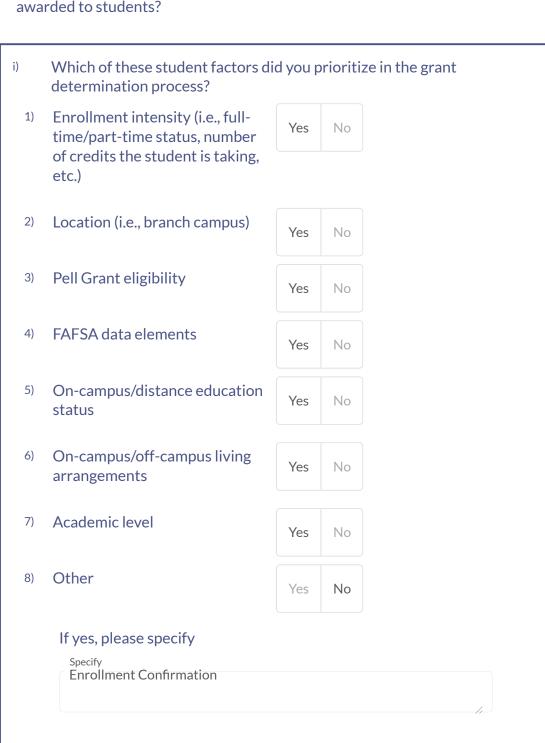
Aid Determination

- How did your institution determine which students received emergency financial aid grants to students and how much each student would receive? Please indicate if any of the following strategies were used at least once during the reporting period
- a) Did you ask students to apply for funds?



b) Did you use any institutional administrative data (pre-existing data that did not come from a HEERF-specific application form) in determining the amount of funds awarded to students?





Did your institution use a specific Yes No methodology to calculate award amounts that is captured in a flowchart, set of equations, a formula, or other documentation? **Aid Distribution** How did your institution distribute the emergency financial aid grants to 6) students? Checks Yes No Electronic funds transfer / Direct Yes No deposit Debit cards Yes No Payment apps Yes No Other Yes No **Emergency Grants - Guidance** Did your institution provide any Yes No instructions, directions, or guidance to students (e.g., FAQs) about the emergency financial aid grants upon disbursement? **Emergency Grants - Counts, Student, and Institution Funds**

8) What percentage of students received emergency grants and how much did students receive in emergency grants by fund type and student type?

Note: Institutions must provide complete answers to each question.

a) Complete the following table:

When IPEDS definitions apply (categories labeled with "(IPEDS categories)" in the form), use the same category for each student that is used to report to IPEDS. For the second and third annual HEERF reports (reporting on calendar years 2021 and 2022 in early 2022 and early 2023 respectively), if a student is not reported to IPEDS, for example because they are not enrolled for credit in courses that could lead to an award, then report that student under "Students not categorized in IPEDS." In the fourth, and fifth annual HEERF reports "Students not categorized in IPEDS" will no longer be an option in the form and institutions will need to track all of their students (regardless of if they would be included in IPEDS enrollment counts) and categorize them using the IPEDS classification methodology

Emergency Financial Aid Grants Awarded to Students: Report only disbursements related to Emergency Financial Aid Grants including using those grants to satisfy outstanding accounts. Any disbursements unrelated to Emergency Financial Aid Grants should not be included in the reported expenditures

	Undergraduate ₆ full-time ₈ Pell grant recipients ₉	Undergraduate ₆ full-time ₈ Non- Pell grant recipients ₁₀	Undergraduate ₆ part-time Pell grant recipients	Undergraduate ₆ part-time Non- Pell grant recipients	Grad full-t recipi
Number of Students How many students were enrolled? (unduplicated count for the reporting period)	Number 1,900	Number 385	Number 406	Number 515	Number O
Number of HEERF Student Recipients - Emergency Grants to Students (unduplicated) How many students received HEERF emergency financial aid grants?	Number 1,209	Number 184	Number 356	Number 125	Number 0

	Undergraduate ₆ full-time ₈ Pell	Undergraduate ₆ full-time ₈ Non-	Undergraduate ₆ part-time Pell	Undergraduate ₆	Grad full-t
	grant recipients ₉	Pell grant recipients ₁₀	grant recipients	Pell grant recipients	recipi
(unduplicated across all HEERF sections)					
HEERF (a)(1) Student Aid Portion Amount Disbursed What was the amount disbursed directly to students as Emergency Financial Aid Grants?	Amount \$ 1,815,909.48	Amount \$ 279,773.70	Amount \$ 536,409.48	Amount \$ 189,434.25	Amount \$ 0.00
HEERF (a)(1) Student Aid Portion Amount Disbursed What was the amount of Emergency Financial Aid Grants applied to satisfy student's outstanding account balance upon receiving affirmative written consent from students to do so? If funds were not used for this purpose,	Amount \$ 0.00	Amount \$ 0.00	Amount \$ 0.00	Amount \$ 0.00	Amount \$ 0.00

	Undergraduate ₆ full-time ₈ Pell grant recipients ₉	Undergraduate ₆ full-time ₈ Non- Pell grant recipients ₁₀	Undergraduate ₆ part-time Pell grant recipients	Undergraduate ₆ part-time Non- Pell grant recipients	Grad full-t recipi
report \$0. Include only amounts that benefited students who directly received Emergency Financial Aid Grants.					
HEERF (a)(1) Institutional Portion Amount Disbursed What was the amount disbursed directly to students as Emergency Financial Aid Grants?	Amount \$ 0.00	Amount \$ 0.00	Amount \$ 0.00	Amount \$ 0.00	Amount \$ 0.00
HEERF (a)(1) Institutional Portion Amount Disbursed What was the amount of Emergency Financial Aid Grants applied to satisfy student's outstanding account balances upon receiving affirmative	Amount \$ 0.00	Amount \$ 0.00	Amount \$ 0.00	Amount \$ 0.00	Amount \$ 0.00

	Undergraduate ₆ full-time ₈ Pell grant recipients ₉	Undergraduate ₆ full-time ₈ Non- Pell grant recipients ₁₀	Undergraduate ₆ part-time Pell grant recipients	Undergraduate ₆ part-time Non- Pell grant recipients	Grad full-t recipi
written					
consent from					
students to					
do so? If					
funds were					
not used for					
this purpose,					
report \$0.					
Include only					
amounts that					
benefited					
students who					
directly					
received					
Emergency					
Financial Aid					
Grants.					
If funds were used					
to discharge					
account balances					
as lost revenue					
using institutional					
funds without					
affirmative written					
consent, do not					
report here, report					
in 9b as unpaid					
student accounts					
receivable or other					
student account					
debts.					

 $^{^6 \}mbox{For students}$ in both undergraduate and graduate categories, classify as a graduate student.

 $^{^{7}}$ Students that are not considered undergraduate or graduate students, for example, non-credit students.

⁸For students who had multiple enrollment intensities, classify as full-time.

⁹Designate the student as a Pell grant recipient if the student was a Pell grant recipient at any time within the applicable reporting period.

¹⁰Includes non-FAFSA filers.

Emergency Grants - (a)(2), (a)(3), and (a)(4) Funds

8) What percentage of students received emergency grants and how much did students receive in emergency grants by fund type and student type?

Note: Institutions must provide complete answers to each question.

a) Complete the following table:

When IPEDS definitions apply (categories labeled with "(IPEDS categories)" in the form), use the same category for each student that is used to report to IPEDS. For the second and third annual HEERF reports (reporting on calendar years 2021 and 2022 in early 2022 and early 2023 respectively), if a student is not reported to IPEDS, for example because they are not enrolled for credit in courses that could lead to an award, then report that student under "Students not categorized in IPEDS." In the fourth, and fifth annual HEERF reports "Students not categorized in IPEDS" will no longer be an option in the form and institutions will need to track all of their students (regardless of if they would be included in IPEDS enrollment counts) and categorize them using the IPEDS classification methodology

Emergency Financial Aid Grants Awarded to Students: Report only disbursements related to Emergency Financial Aid Grants including using those grants to satisfy outstanding accounts. Any disbursements unrelated to Emergency Financial Aid Grants should not be included in the reported expenditures

	Undergraduate ₆ full-time ₈ Pell grant recipients ₉	Undergraduate ₆ full-time ₈ Non- Pell grant recipients ₁₀	Undergraduate ₆ part-time Pell grant recipients	Undergraduate ₆ part-time Non- Pell grant recipients	Graduate full-time recipients
HEERF (a)(2) Amount Disbursed (HBCUs, TCCUs, MSIs, and SIP) What was the amount disbursed directly to students as Emergency Financial Aid Grants? If funds were not used for this purpose, report \$0.	Amount \$0.00	Amount \$0.00	Amount \$ 0.00	Amount \$ 0.00	Amount \$ 0.00
HEERF (a)(2) Amount					

	Undergraduate ₆ full-time ₈ Pell grant recipients ₉	Undergraduate ₆ full-time ₈ Non- Pell grant recipients ₁₀	Undergraduate ₆ part-time Pell grant recipients	Undergraduate ₆ part-time Non- Pell grant recipients	Graduate full-time recipients
Disbursed (HBCUs, TCCUs, MSIs, and SIP) What was the amount of Emergency Financial Aid Grants applied to satisfy student's outstanding account balances	Amount \$ 0.00	Amount \$ 0.00	Amount \$ 0.00	Amount \$ 0.00	Amount \$0.00
upon receiving affirmative written consent from students to do so? If funds were not used for this					
purpose, report \$0. Include only amounts that benefited students who directly received Emergency Financial Aid Grants.					

	Undergraduate ₆ full-time ₈ Pell grant recipients ₉	Undergraduate ₆ full-time ₈ Non- Pell grant recipients ₁₀	Undergraduate ₆ part-time Pell grant recipients	Undergraduate ₆ part-time Non- Pell grant recipients	Graduate full-time recipients
If funds were					
used to					
discharge					
account					
balances as lost					
revenue using					
institutional					
funds without					
affirmative					
written consent,					
do not report					
here, report in 9b					
as unpaid					
student accounts					
receivable or					
other student					
account debts.					

⁶For students in both undergraduate and graduate categories, classify as a graduate student.

Emergency Grants - Min/Max, Calculated Totals, and Averages

- ^
- What percentage of students received emergency grants and how much did students receive in emergency grants by fund type and student type?

 Note: Institutions must provide complete answers to each question.
- a) Complete the following table:

When IPEDS definitions apply (categories labeled with "(IPEDS categories)" in the form), use the same category for each student that is used to report to IPEDS. For the second and third annual HEERF reports (reporting on calendar years 2021 and 2022 in early 2022 and early 2023 respectively), if a student is not reported to IPEDS, for example because they are not enrolled for credit in courses that could lead to an award, then report

⁷Students that are not considered undergraduate or graduate students, for example, non-credit students.

⁸For students who had multiple enrollment intensities, classify as full-time.

⁹Designate the student as a Pell grant recipient if the student was a Pell grant recipient at any time within the applicable reporting period.

¹⁰Includes non-FAFSA filers.

 $^{^{13}}$ Do NOT include funds from the Institutional Resilience and Expanded Postsecondary Opportunity (IREPO) funds as part of this annual performance report.

that student under "Students not categorized in IPEDS." In the third, fourth, and fifth annual HEERF reports "Students not categorized in IPEDS" will no longer be an option in the form and institutions will need to track all of their students (regardless of if they would be included in IPEDS enrollment counts) and categorize them using the IPEDS classification methodology

Emergency Financial Aid Grants Awarded to Students: Report only disbursements related to Emergency Financial Aid Grants including using those grants to satisfy outstanding accounts. Any disbursements unrelated to Emergency Financial Aid Grants should not be included in the reported expenditures

	Undergraduate ₆ full-time ₈ Pell grant recipients ₉	Undergraduate ₆ full-time ₈ Non- Pell grant recipients ₁₀	Undergraduate ₆ part-time Pell grant recipients	Undergraduate ₆ part-time Non- Pell grant recipients	Graduate full-time recipients
Minimum and maximum award Minimum (non-zero amount) combined (combined across HEERF funds) amount awarded to any one student who received any HEERF funds.	Amount	Amount	Amount	Amount	Amount
	\$ 977.37	\$ 977.37	\$ 977.37	\$ 977.37	\$ 0.00
Minimum and maximum award Maximum combined (combined across HEERF funds) amount awarded to any one student who	Amount	Amount	Amount	Amount	Amount
	\$ 2,477.37	\$ 2,477.37	\$2,477.37	\$ 2,477.37	\$ 0.00

	Undergraduate ₆ full-time ₈ Pell grant recipients ₉	Undergraduate ₆ full-time ₈ Non- Pell grant recipients ₁₀	Undergraduate ₆ part-time Pell grant recipients	Undergraduate ₆ part-time Non- Pell grant recipients	Graduate full-time recipients
received any HEERF funds.					
HEERF Amount of Grants Disbursed What was the amount of grants disbursed to students through all HEERF funds?	Amount \$1.815,909.48	Amount \$279,773.70	Amount \$536,409.48	Amount \$189,434.25	Amount \$0.00
Average HEERF Amount Awarded Among students who received HEERF emergency financial aid grants, what was the average award amount per student?	Amount \$1,501.99	Amount \$1,520.51	Amount \$1,506.77	Amount \$1,515.47	A

 $^{^6 \}mbox{For students}$ in both undergraduate and graduate categories, classify as a graduate student.

 $^{^{7}}$ Students that are not considered undergraduate or graduate students, for example, non-credit students.

⁸For students who had multiple enrollment intensities, classify as full-time.

⁹Designate the student as a Pell grant recipient if the student was a Pell grant recipient at any time within the applicable reporting period.

¹⁰Includes non-FAFSA filers.

Emergency Grants - Title IV

- ^
- What percentage of students received emergency grants and how much did students receive in emergency grants by fund type and student type?

 Note: Institutions must provide complete answers to each question.
- b) Among the students enrolled in your institution, how many were NOT Title IV eligible throughout their enrollment during the reporting period?

 Enrolled Students Not Eligible
 900

Based on the Department's Final Regulations issued on May 14, 2021 (86 FR 26608, available at https://www.federalregister.gov/d/2021-10190), students are not required to be eligible for Title IV student financial aid in order to receive HEERF emergency financial aid grants. Title IV eligibility for this question is based on the number of students for whom the institution has received an Institutional Student Information Record (ISIR) plus the number of students who completed any alternative form developed by the institution. In reporting these data, students should be classified as Title IV eligible if they were determined to be Title IV eligible at any point during the reporting period.

- The percentage of students enrolled in your institution who were NOT Title IV eligible throughout their enrollment during the reporting period is Percentage of Enrolled Students Not Eligible 28.07%
- c) Among students who received emergency financial aid grants, how many were NOT Title IV eligible throughout their enrollment during the reporting period?

 Students Not Eligible Who Received Grants
 309
 - The percentage of students who received emergency financial aid grants who were not Title IV eligible throughout their enrollment during the reporting period is

Percentage of Students Not Eligible Who Received Grants 16.49%

Emergency Grants - Race/Ethnicity



- What percentage of students received emergency grants and how much did students receive in emergency grants by fund type and student type?

 Note: Institutions must provide complete answers to each question.
 - d) What number of students were enrolled, what number received emergency grants, and how much grant aid did the students receive by IPEDS race/ethnicity categories?

Race/Ethnicity (IPEDS categories)	Enrolled student count (unduplicated)	Number of students who received at least one Emergency Financial Aid Grant (unduplicated)	What was the total amount of Emergency Financial Aid Grants disbursed to students through all HEERF funds?	Average HEERF Amount Awarded
American Indian or	Count	Number	Amount	Amount
Alaska Native	25	12	\$ 18,000.00	\$1,500.00
Asian	Count O	Number 0	Amount \$ 0.00	A
Black or African	Count	Number	Amount	Amount
American	111	65	\$ 97,954.74	\$1,507.00
Hispanic/Latino	Count	Number	Amount	Amount
	3,060	1,794	\$ 2,701,072	\$1,505.61
Native Hawaiian or Other Pacific Islander	Count O	Number O	Amount \$ 0.00	Amaiint
White	Count	Number	Amount	Amount
	8	1	\$ 1,500.00	\$1,500.00
Two or more races	Count	Number	Amount	Amount
	2	2	\$ 3,000.00	\$1,500.00
Race/ethnicity unknown				

Nonresident alien	Count 0 Count 0	Number 0 Number 0	Amount \$ 0.00 Amount \$ 0.00	Amount Amount
Students not categorized in IPEDS	Count O	Number O	Amount \$ 0.00	Amount

Emergency Grants - Gender and Age

- What percentage of students received emergency grants and how much did students receive in emergency grants by fund type and student type?

 Note: Institutions must provide complete answers to each question.
 - e) What number of students were enrolled, what number received emergency grants, and how much grant aid did the students receive by IPEDS gender categories?

Gender/Age (IPEDS categories)	Enrolled student count (unduplicated)	Number of students who received at least one Emergency Financial Aid Grant (unduplicated)	What was the total amount of grants disbursed to students through all HEERF funds?	Average HEERF Amount Awarded
Men	Count	Number	Amount	Amount
	1,126	628	\$ 948,251.(\$1,509.95
Women	Count	Number	Amount	Amount
	2,080	1,246	\$ 1,873,27!	\$1,503.43
Students not categorized in IPEDS	Count O	Number O	Amount \$0.00	Amount

f) What number of students were enrolled, what number received emergency grants and how much grant aid did the students receive by IPEDS age categories?

Institutions should follow IPEDS Fall enrollment guidelines (https://nces.ed.gov/ipeds/use-the-data/survey-components/8/fall-enrollment) for when to capture a student's age. For example, institutions operating on a traditional academic year calendar (semester, trimester, quarter, or 4-1-4) report Fall enrollment as of the institution's official fall reporting date or October 15. Institutions operating on a calendar that differs by program or that enrolls students on a continuous basis (referred to as program reporters) report Fall enrollment

as students enrolled any time during the period August 1 and October 31.				
Ages 25 and older	Count	Number	Amount	Amount
	448	164	\$ 250,092.	\$1,524.96
Ages 24 and younger	Count	Number	Amount	Amount
	2,742	1,702	\$ 2,559,43 ⁴	\$1,503.78
Age not available in administrative records (e.g., IPEDS, FAFSA, etc.)	Count 16	Number 8	Amount \$ 12,000.0(Amount \$1,500.00

- 9) Institutional expenditures
- a) Provide the total amount of HEERF funds expended during the reporting period on each of the following categories:

Providing additional Emergency Financial Aid Grants to students.

Amount in (a)(1) institutional doll... Solution 4 Amount in (a)(2) dollars, if applic... Solution 5 Amount in (a)(3) dollars, if applic... Solution 5 Solution 5 Solution 5 Solution 6 Solu

Explanatory Notes

No

Using Emergency Financial Aid Grants to cover student outstanding account balances for costs such as debt forgiveness, room, board, tuition, or fees.

 $\begin{array}{ll} \mbox{Amount in (a)(1) institutional doll...} & \mbox{Amount in (a)(2) dollars, if applic...} \\ \mbox{\$0.00} & \mbox{\$0.00} & \mbox{\$0.00} \end{array}$

Explanatory Notes

No

Indirect cost recovery/fagrants.	acilities and administrativ	e costs charged on the
Amount in (a)(1) institutional doll \$54,269.96	Amount in (a)(2) dollars, if applic \$ 0.00	Amount in (a)(3) dollars, if applic \$ 0.00
Explanatory Notes No		
	viding additional technolo s or tablets, or covering th	
Amount in (a)(1) institutional doll $\$ 0.00$	Amount in (a)(2) dollars, if applic \$ 0.00	Amount in (a)(3) dollars, if applic \$ 0.00
Explanatory Notes No		
Providing or subsidizing faculty to transition to a Amount in (a)(1) institutional doll \$ 0.00	the costs of high-speed in nonline environment. Amount in (a)(2) dollars, if applic \$ 0.00	Amount in (a)(3) dollars, if applic \$ 0.00
NO		11-
decisions to limit housing costs to reduce housing housing for students who	nousing costs due to dorm g to one student per room density; paying for hotels o need to be isolated; pay ave campus early due to c	nitory closures or n; subsidizing housing or other off-campus ing travel expenses for
\$ 0.00	\$ 0.00	\$ 0.00
Explanatory Notes No		

Subsidizing food service to reduce density in eating facilities, to provide pre-packaged meals, or to add hours to food service operations to accommodate social distancing.

ESF	- ESF Reporting - HEER - 12069760	2 - Year Three - Page 19 - Review
Amount in (a)(1) institutional doll. $$0.00$	Amount in (a)(2) dollars, if applic \$ 0.00	Amount in (a)(3) dollars, if applic \$ 0.00
Explanatory Notes No		11-
•	ting additional class sectionse for hiring more instructed itions.	
Amount in (a)(1) institutional doll. \$ 0.00	Amount in (a)(2) dollars, if applic \$ 0.00	Amount in (a)(3) dollars, if applic \$ 0.00
Explanatory Notes No		//-
The Consolidated Appropriation 15, 2022, expanded the allowal programs (ALN 84.425J; T84.4. grant funds now may expend the related to preventing, preparing renovations, construction, or receive approval for the project in the project of the project in the proje	le(s) of construction, renovation, and re	o law by President Biden on March I funds under the HEERF (a)(2) IHEs that received HEERF (a)(2) renovations, or construction Before commencing any RF (a)(2) grant funds, grantees must
4000		

\$ 0.00

Purchasing, leasing, or renting additional instructional equipment and supplies (such as laboratory equipment or computers) to reduce the number of students sharing equipment or supplies during a single class period and to provide time for disinfection between uses.

Amount in (a)(1) institutional doll... Amount in (a)(2) dollars, if applic... Amount in (a)(3) dollars, if applic... \$0.00 \$0.00 \$0.00

Explanatory Notes

No

Purchasing faculty and staff training in online instruction; or paying additional funds to staff who are providing training in addition to their regular job responsibilities.

Amount in (a)(1) institutional doll \$ 0.00 Explanatory Notes No	Amount in (a)(2) dollars, if applic \$ 0.00	-
enable distance learning	enting additional equipmon, or upgrading campus wing lots or public spaces, et	-fi access or extending
Amount in (a)(1) institutional doll	Amount in (a)(2) dollars, if applic	Amount in (a)(3) dollars, if applic
\$867,343.56	\$ 0.00	\$0.00
Explanatory Notes No		
coronavirus in accordan Include campus safety and operati	based practices to monitice with public health guide ons activities here. To the extent that those activities in the explanatory in Amount in (a)(2) dollars, if applic\$0.00	delines. It campus safety and operations
		//
opportunity to receive a unemployment of a fami	each to financial aid applic financial aid adjustment fly member or independe d in section 479A of the H	due to the recent nt student, or other
Amount in (a)(1) institutional doll \$ 0.00	Amount in (a)(2) dollars, if applic \$ 0.00	Amount in (a)(3) dollars, if applic \$ 0.00
Explanatory Notes No		

Replacing lost revenue from all sources.

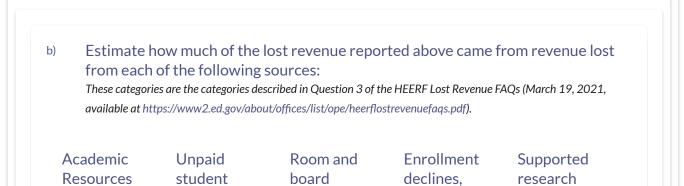
Please see the Department's HEERF Lost Revenue FAQs (March 19, 2021) for more information regarding what may be appropriately included in an estimate of lost revenue.

Amount in (a)(1) institutional doll... \$0.00

Amount in (a)(2) dollars, if applic... \$0.00

Amount in (a)(3) dollars, if applic... \$0.00

Other Uses of (a)(1) Institutional Portion funds. Amount in (a)(1) institutional doll \$ 0.00 Explanatory Notes No
Explanatory Notes
Other uses of (a)(2) or (a)(3) funds, if applicable.
Amount in (a)(2) dollars, if applic Amount in (a)(3) dollars, if applic $\$ 0.00$
Explanatory Notes No
Annual Institutional Expenditures for each Program
Amount in (a)(1) institutional doll Amount in (a)(2) dollars, if applic \$981,064.52 \$0.00 \$0.00
Total of Institutional Annual Expenditures Amount in all institutional dollars \$981,064.52



including

reduced

accounts

receivable or

Lost Revenue

Estimated Amount \$

other student account debts (including tuition, fees, and institutional charges) Estimated Amount Estimated Amount

tuition, fees, and institutional charges Estimated Amount \$ Estimated Amount

Summer terms and camps

Estimated Amount \$

Auxiliary services sources

Estimated Amount

◆

Cancelled ancillary events

Estimated Amount ¢

Disruption of food service

Estimated Amount ¢

Dormitory services

Estimated Amount \$

Childcare services

Estimated Amount \$\\$

Use of facilities or venues, including external events such as weddings, receptions, or conferences (other than facilities associated with sectarian instruction or

Estimated Amount \$

religious worship)

Bookstore revenue

Estimated Amount

Parking revenue

Estimated Amount \$

Lease revenue

Estimated Amount ¢

Royalties

Estimated Amount \$

Other operating revenue

Estimated Amount \$

Total (a)(1) lost revenue funds

\$0.00

Total (a)(2) lost revenue funds

\$0.00

Total (a)(3) lost revenue funds

\$0.00

TOTAL LOST REVENUE HEERF

\$0.00

Estimated amounts need to sum to amounts

reported in 9a

Enrollment - Academic

10) Provide the unduplicated count of students who were enrolled at least once as a degree/certificate seeking student within the reporting period and their enrollment status at the end reporting period. The three statuses (completed, withdrawn, and still enrolled) need to add up to the total number of students enrolled.

Enrollment status for all degree/certificate-seeking students for the current reporting period

a) Complete the following table for the applicable reporting period

	Number of degree/certificate seeking students	Number of degree/certificate seeking students who completed a program at your institution during the reporting period	Number of degree/certifica seeking student who did not complete durin the reporting period but wer still enrolled at your institution (i.e., last enrollment record at the er of the reporting period is not a withdraw record
Academic level UNDERGRADUATE STUDENTS For students in both undergraduate and graduate categories, classify as a graduate student	Number	Number	Number
	2,925	389	2,129
Academic level GRADUATE STUDENTS For students in both undergraduate	Number	Number	Number
	O	O	O

	Reporting - HEER - 12069	· ·	
and graduate categories, classify as a graduate student			
Pell grant status (undergraduates only) PELL GRANT RECIPIENTS Designate the student as a Pell grant recipient if the student was a Pell grant recipient at any time within the applicable reporting period	Number	Number	Number
	2,286	294	1,701
Pell grant status (undergraduates only) NON-PELL GRANT RECIPIENTS Designate the student as a Pell grant recipient if the student was a Pell grant recipient at any time within the applicable reporting period	Number	Number	Number
	639	95	428
Enrollment intensity PART-TIME For students who had multiple enrollment intensities, classify as full-time	Number	Number	Number
	653	231	259
Enrollment intensity FULL-TIME For students who had multiple enrollment intensities, classify as full-time	Number	Number	Number
	2,272	158	1,870

Enrollment - Race

10) Provide the unduplicated count of students who were enrolled at least once as a degree/certificate seeking student within the reporting period and their enrollment status at the end reporting period. The three statuses (completed, withdrawn, and still enrolled) need to add up to the total number of students enrolled.

Enrollment status for all degree/certificate-seeking students for the current reporting period

a) Complete the following table for the applicable reporting period

	Number of degree/certificate seeking students	Number of degree/certificate seeking students who completed a program at your institution during the reporting period	Number of degree/certificat seeking students who did not complete during the reporting period but were still enrolled at your institution (i.e., last enrollment record at the enrol of the reporting period is not a withdraw record
Race/ethnicity (IPEDS categories) AMERICAN INDIAN OR ALASKA NATIVE	Number	Number	Number
	25	3	20
Race/ethnicity (IPEDS categories) ASIAN	Number	Number	Number
	O	O	O
Race/ethnicity (IPEDS categories) BLACK OR AFRICAN AMERICAN	Number	Number	Number
	104	16	78
Race/ethnicity (IPEDS categories) HISPANIC/LATINO	Number	Number	Number
	2,792	368	2,029
Race/ethnicity (IPEDS categories) NATIVE HAWAIIAN OR	Number	Number	Number
	O	O	O

OTHER PACIFIC ISLANDER			
Race/ethnicity (IPEDS categories) WHITE	Number	Number	Number
	2	1	1
Race/ethnicity (IPEDS categories) TWO OR MORE RACES	Number	Number	Number
	2	1	1
Race/ethnicity (IPEDS categories) RACE/ETHNICITY UNKNOWN	Number	Number	Number
	O	O	O
Race/ethnicity (IPEDS categories) NONRESIDENT ALIEN	Number	Number	Number
	O	O	O

Enrollment - Gender/Age

10) Provide the unduplicated count of students who were enrolled at least once as a degree/certificate seeking student within the reporting period and their enrollment status at the end reporting period. The three statuses (completed, withdrawn, and still enrolled) need to add up to the total number of students enrolled.

Enrollment status for all degree/certificate-seeking students for the current reporting period

a) Complete the following table for the applicable reporting period

	Number of degree/certificate seeking students	Number of degree/certificate seeking students who completed a program at your institution during the reporting period	Number of degree/certificate seeking students who did not complete during the reporting period but were still enrolled at your institution (i.e., last enrollment record at the end of the reporting period is not a withdraw record)
Gender (IPEDS categories) WOMEN	Number	Number	Number
	1,874	277	1,336
Gender (IPEDS categories) MEN	Number	Number	Number
	1,051	112	793
Age (IPEDS categories) AGES 25 AND OLDER	Number	Number	Number
	267	68	125
Age (IPEDS categories) AGES 24 AND YOUNGER	Number	Number	Number
	2,645	320	1,995
Age (IPEDS categories) AGE NOT AVAILABLE IN ADMINISTRATIVE RECORDS (E.G., IPEDS, FAFSA, ETC.)	Number	Number	Number
	13	1	9

FTE Positions

Provide the number of full-time equivalent (FTE) positions as of the listed reporting dates by IPEDS categories. (The number of FTE positions includes all staff regardless of whether the position is funded by Federal, State, local, or other funds—including instructional and non-instructional staff and contractors—and equals the sum of the number of full-time positions plus the full-time equivalent of the number of part-time positions).

Instructional Staff

An occupational category that is comprised of staff who are either: 1) Primarily Instruction or 2) Instruction combined with research and/or public service. The intent of the Instructional Staff category is to include all individuals whose primary occupation includes instruction at the institution.

Full-time equivalent (FTE) positions as of November 1, 2022

110

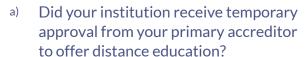
Non-Instructional Staff

Full-time equivalent (FTE) positions as of November 1, 2022

185

Accreditor Approval







b) Did your institution receive permanent approval from your primary accreditor to offer distance education?



c) Provide the name of your institution's primary accreditor that provided temporary and/or permanent approval

MSCHE

d) Are you accredited by an agency that does not have distance education



within its scope of recognition and therefore relied on COVID-19 flexibilities to offer distance education?

Site Resources

- About the Data
- Grantee Help
- ♣ Data Download
- API Documentation
- Glossary
- About the Data
- API Documentation
- **?** Grantee Help





www.covid-relief-data.ed.gov An official website of the Department of Education

Website Policies

Looking for U.S. government information and services? **Visit USA.gov** Looking for U.S. government information and services? **Visit USA.gov**

U.S. Department of Education

Contact Us
1-800-USA-LEARN

U.S. Department of Education

Contact Us
1-800-USA-LEARN